## Sylva Bench CNC Cut Parametric Bench



**Standard Finishes** \*custom stains & painted colors available upon request



Natural Tone Part # SYL\_W\_NL



Golden Oak Part # SYL\_W\_GO



Walnut Part # SYL\_W\_W



Gunstock (Cherry) Part # SYL\_W\_CH

End Caps & Spacers \*custom available upon request







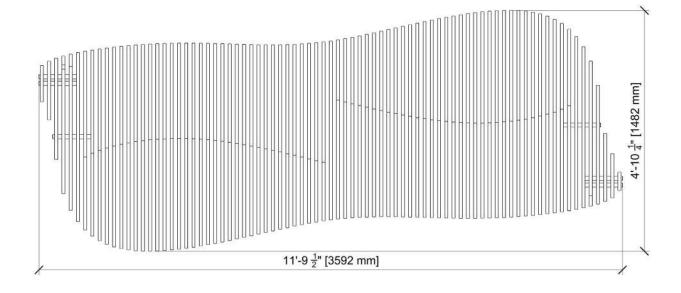
Offset Color

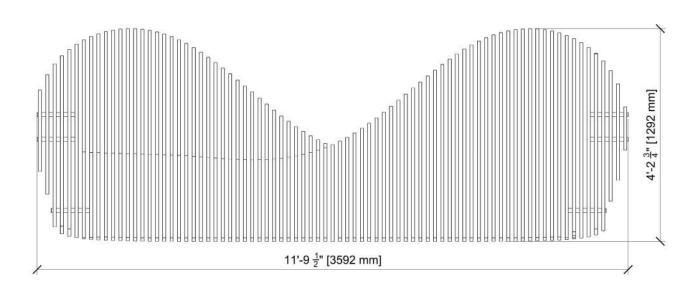
Metallic

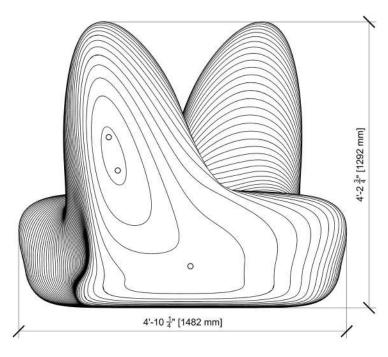
## Bench Specifications

Cleaning	surfaces may be cleaned with soft cloth & warm water, or dusted with microfiber duster
Materials	baltic birch plywood, stained with oil-based wood finish, finished with lacquer varnish or oil sealer
Variations	variations in color are comprised of the same materials and finishing systems; customization available upon request
Locations	indoor, dry locations by default; for covered outdoor locations, custom finish may be used (higher costs apply)
Infrastructure	zinc-plated threaded rods & nuts fasten pieces together; rods may be covered by wooden or metal dowel spacers
Dimensions	length: 142 inches width: 58 inches height: 51 inches avg. seat height: 18 inches
Weight	approx. 1,368 lbs (621 kg)
Piece Count	81 (not including optional wooden/metal dowel spacers)
Installation	bench is shipped by freight shipping and is not recommended to be moved locations frequently
Assembly	bench is shipped disassembled with instructions by default with optional assembly (higher costs apply)









Terraform Design